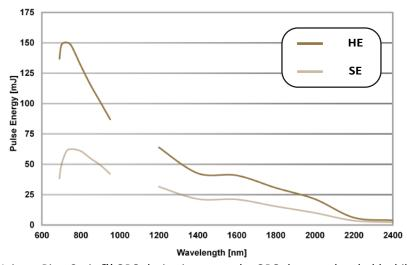
Phocus[™] MOBILE

Based on the Ring-Cavity[™] optical parametric oscilaltor (OPO) technology, the Phocus[™] MOBILE represents the ideal light source for photoacoustic imaging applications that require high pulse energies and NIR wavelengths for deep penetration of biological tissue. High damage thresholds combined with minimal maintenance and turn-key operation reduce system down-time and allow ease of operation. The system provides a light-sealed, transportable cart designed for deployment into pre-clinical environments. A customizable, safety-interlocked fiber bundle delivers light from the system to the instrumentation and prevents system operation without fiber attachement. Motorized harmonics and fiber bundle delivery provide a completely, hands-free system tunable laser system.

Shock-absorbing casters and vibration isolation platform protect the system from shock during transportation.







Unique, Ring-Cavity™ OPO design increases the OPO damage threshold while maintaining high efficiency in order to deliver short, nanosecond pulses.



Three interlocked ports are included for access to OPO, 532 and 1064 beams.



System includes a fiber bundle for easy, safe access to all beams.



Built in Energymeter[™] monitors OPO pulse energy in real-time and provides feed-back for harmonics auto-optimization and logs pulse energy for data normalization.



Specifications

	Phocus™ SE MOBILE	Phocus™ HE MOBILE	Notes
Wavelength Range (nm)	690 - 950 & 1200 - 2400		motorized auto range selection
Peak Pulse Energy (mJ)	60	150	see tuning curve nominal
Peak Efficiency (%)	> 35	> 40	peak OPO energy ÷ pump energy
Pulse-Pulse Stability (% RMS)	< 2.0		measured at 750 nm (1000 pulses)
Spectral Linewidth (cm ⁻¹)	30 - 80		theoretical
Fiber Bundle Transmission (%)	> 70		690 - 950 nm
			energy values before fiber transmission
Pulse Length (ns)	5		FWHM ± 2 ns nominal
Repetition Rate (Hz)	20	10	divide-by-N lower repetition rates
Residual 532 Pump Access (mJ)	20 - 40	70 - 100	varies based on OPO wavelength

Features

Integrated Pump Laser Residual Pump Beam Access

Harmonics

Alignment Verification™

External Triggering Computer Control

Energymeter™

Software Development Kit

Light and compact with quick connect cables and 100 million pulse flashlamp lifetime

Optical hardware to redirect residual 532/1064 beams for experimental use, fiber bundle access only

Motorized phase matching, temperature-controlled, hermetically sealed

Hardware provided to verify system alignment after movement

Flashlamp and Q-switch IN/OUT, TTL, BNC connectors

All laser and OPO functions, SCAN/BURST modes

Real-time pulse energy monitoring, logging for data normalization and harmonics auto-optimization

Integration of system functions into third-party programming environments

Options





Motorized Variable Attenuator

Internal PC-controlled optical attenuator to vary the OPO pulse energy, removeable

Fast Tuning™

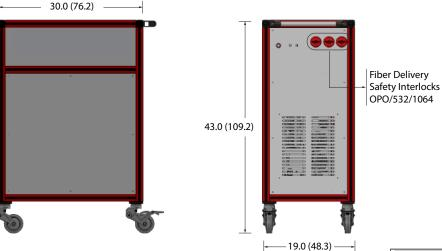
Wavelength can be tuned to any value within 690 - 950 or 1200 -2400 nm at every pulse

| The Control of the

Wavemeter™

Real-time wavelength monitoring and Closed-Loop Tuning $^{\mathsf{TM}}$

Dimensions



OPO Laser Head OPO Control Electronics Pump Laser Power Supply 210 lbs (95 kg)

integrated | universal line voltage

integrated \mid universal line voltage \mid closed-cycle water-cooled

Trademarks are the property of OPOTEK.
All dimensions approximate in inches (centimeters).
All specifications are subject to change due to ongoing product improvements.

